Product data sheet

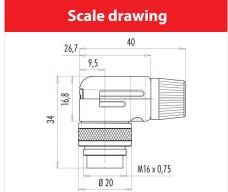
Miniature connectors

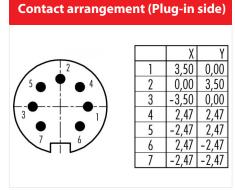


Product description M16 IP40 male angled connector, Contacts: 7 DIN, 4.0 - 6.0 mm, shieldable, solder, IP40

Area **M16 IP40 series 682**Order number **99 0177 10 07**







You can find the component part drawing and assembly instructions on the next page.

Technical data

General values

Connector design
Connector locking system
Termination
Wire gauge (mm)
Wire gauge (AWG)
Cable outlet
Upper limit temperature
Lower limit temperature
Customs tariff number
Packaging Unit

male angled connector screw solder max. 0.75 mm² max. 18 4.0 - 6.0 mm 85 °C - 40 °C 85369010 50

Electrical values

Rated current (40 °C) 5 A Rated voltage 60 V Rated impulse voltage 500 V Pollution degree Overvoltage category Insulating material group Ш $\geq 10^{10}\,\Omega$ Insulation resistance EMC compliance shieldable Degree of protection IP40 > 1000 Mating cycles Mechanical operation

Material

Contact material Contact plating Contact body material Housing material REACH SVHC CuZn (brass) Ag (silver) PBT (UL94 V-0) Zinc die-cast nickel-plated CAS 7439-92-1 (Lead)

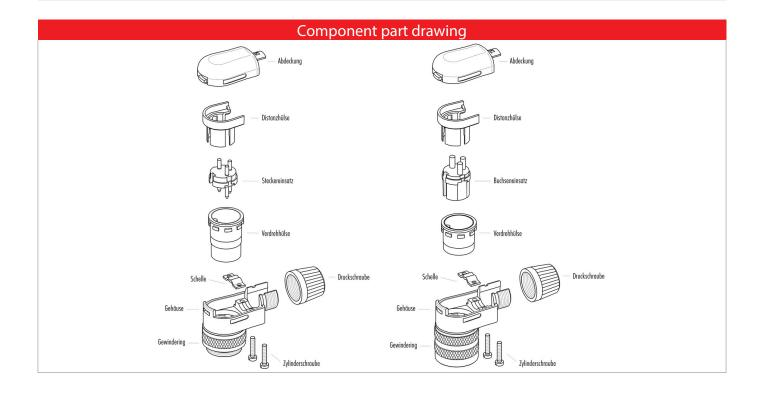
Product data sheet

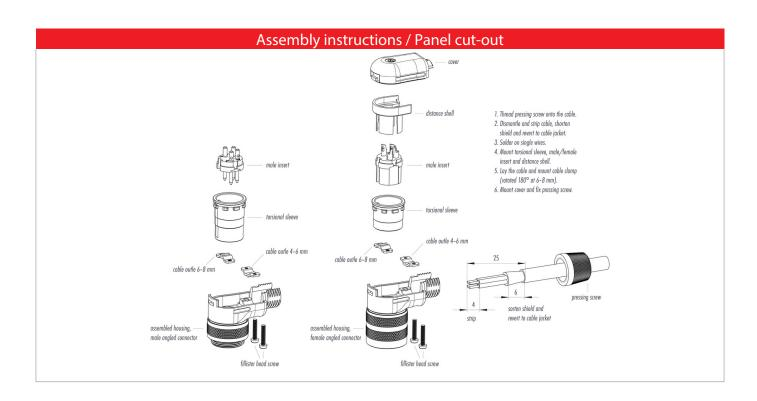
Miniature connectors



Product description M16 IP40 male angled connector, Contacts: 7 DIN, 4.0 - 6.0 mm, shieldable, solder, IP40

Area **M16 IP40 series 682**Order number **99 0177 10 07**





Product data sheet

Miniature connectors



Product description M16 IP40 male angled connector, Contacts: 7 DIN, 4.0 - 6.0 mm, shieldable, solder, IP40

Area **M16 IP40 series 682**Order number **99 0177 10 07**

Security notices

The connectors are designed for use in plant, control system and electrical equipment. The end user is responsible for checking whether the connectors are suitable for use in other applications.

To lock the cable connector to the equipment connector, the threaded ring is tightened until it is 'finger-tight' (approx. 50 cNm).